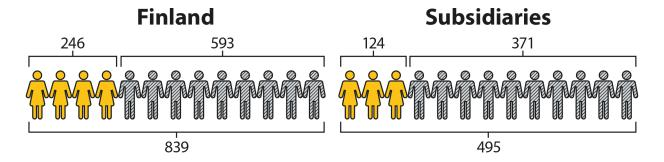


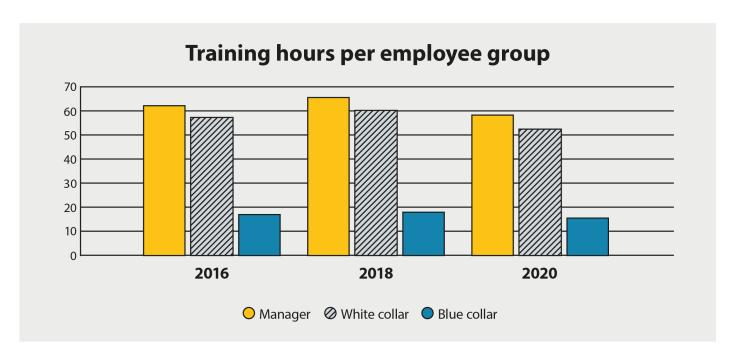
Infographics 2020

In this document are the charts and infographics containing the KPI's used in our sustainability report for 2019-2020


Employees 2020

Employees Female/male



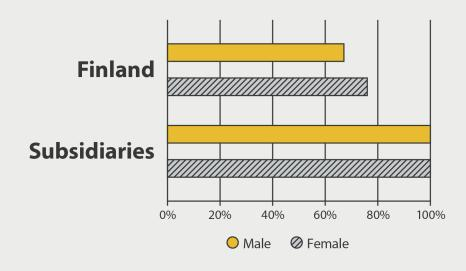


Workforce training hours per person per year

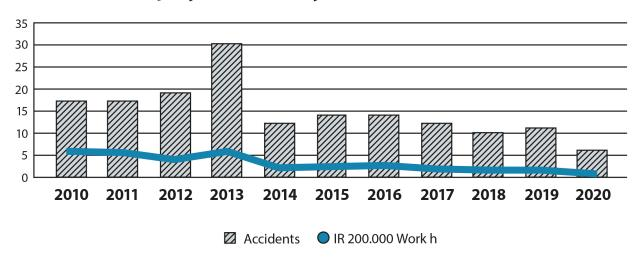






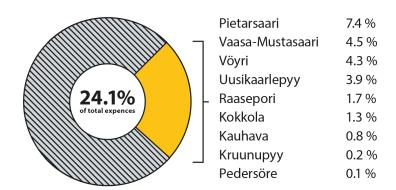


Mirka's injury rate history (IR) in Finland 2010-2020



Supplier expenses to local municipalities


(< 100 km from all four of our manufacturing sites in Finland)

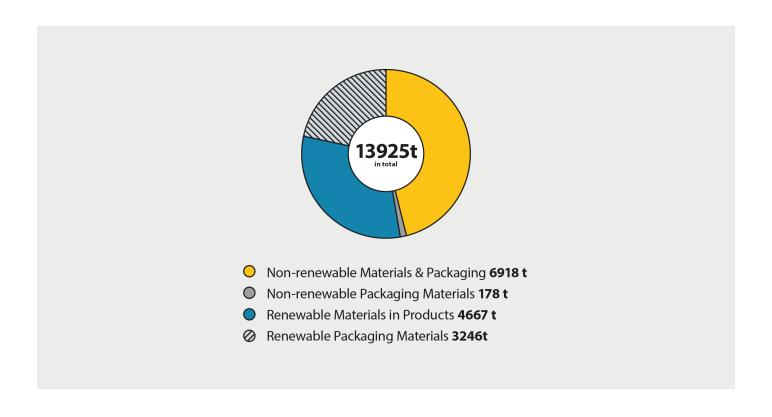




Material usage 2020

7913 Tonnes Renewable, 7096 Tonnes Non-renewable



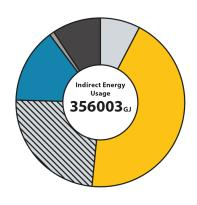




Energy usage 2020

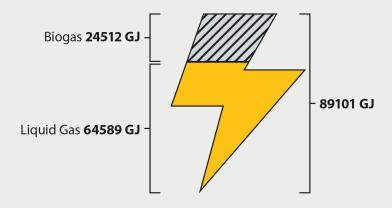
265 169(GJ) Renewable, 179 937(GJ) Non-renewable

Energy usage by energy source



- O Non-renewable Steam 8%
- Renewable Steam 44%
- Non-renewable Electricity 24%
- Renewable Electricity 14%
- Non-renewable Heat 1%
- Renewable Heat 9%

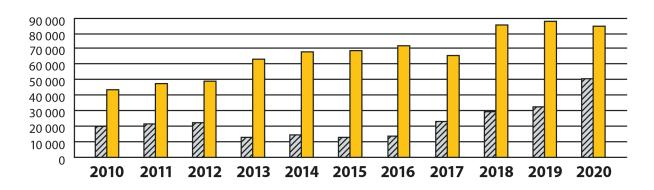
Direct energy usage

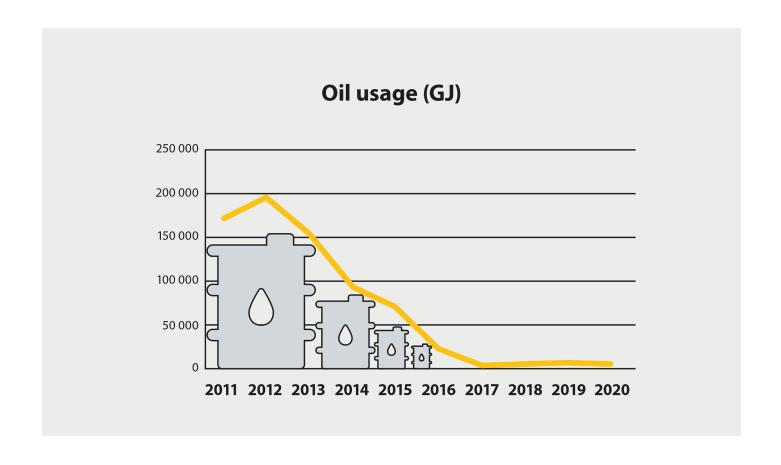




Electricity usage (GJ)





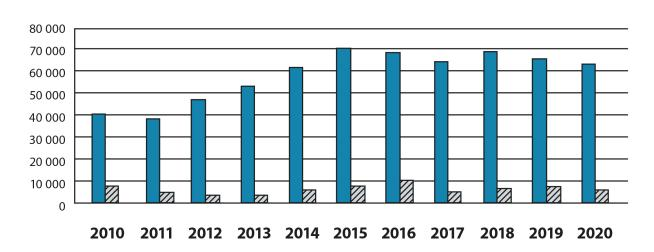




Water usage 2020

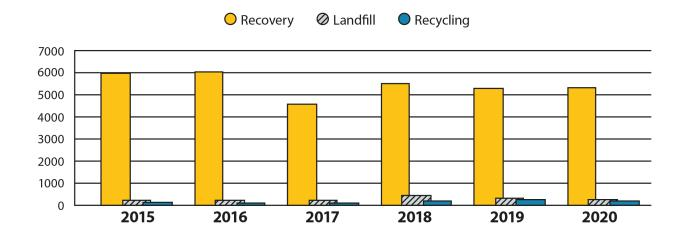
Total 68 796 M³





Production waste 2020

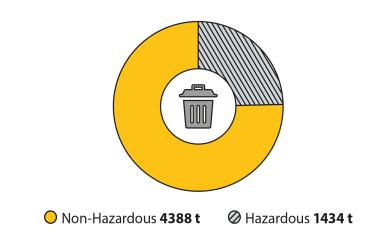
Quantities and handling of waste (Global, tonnes)







Hazardous/Non-hazadous waste 2020

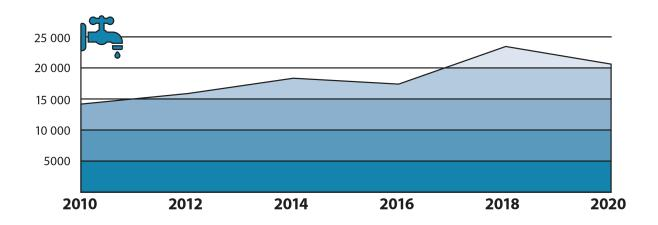


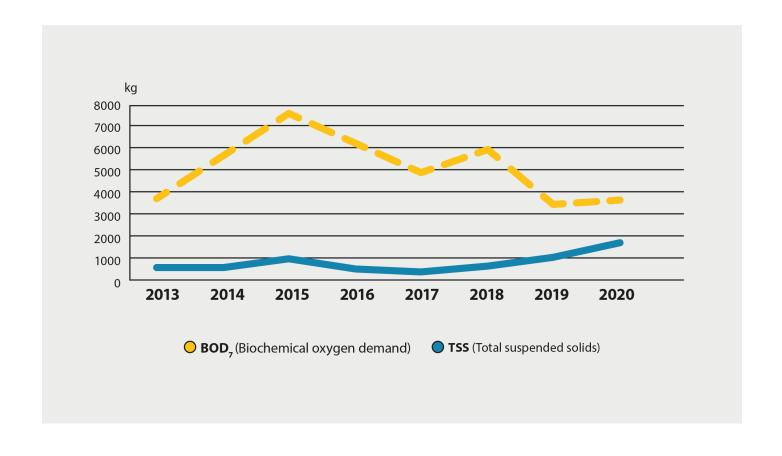


Wastewater 2020

17 459 m³

Wastewater Global







Carbon dioxide (CO₂) 2020

Tonnes carbon dioxide (CO₂)

	2019	2020
Jeppo		
• Adven (biofuel)	8708	9618
■ Propane gas	2902	3109
# Electricity	5129	4928
Oravais		
a Adven oil	187	72
# Electricity	1634	1615
Karis		
■ Propane gas	691	777
F Electricity	593	609
Jakobstad		
# Electricity	1799	1694
Opglabbeek		
# Electricity	0	68
Fino Mornasco		
# Electricity	296	287
	22 644	23 355

Tonnes CO₂ from company cars

